

Data Sheet **R1900 Series**



Cradlepoint's NetCloud Mobile Performance Service with the R1900 Series router is a ruggedized 5G networking platform, designed to provide persistent connectivity for in-vehicle deployments. Cradlepoint NetCloud provides connectivity, network, security, location, and IoT services to connect everything in the vehicle, while providing access to IT for remote management, troubleshooting, and analytics.

Notable Features

- Deploy the ultimate 5G NR / Cat 20 LTE mobile networking solution with industry-leading features
- Add a second cellular modem with the optional RX30 managed accessory for simultaneous dual-carrier connectivity
- Take advantage of Wi-Fi 6 for the best possible connections
- Enable unified edge security with application aware multi-zone firewalls, IDS/IPS, and internet security
- Define policies through centralized cloud-based management for easy deployment at scale
- Integrate into Automatic Vehicle Location systems with discrete GNSS and dead reckoning
- Create a cellular coverage map for complete visibility into your area's 5G and LTE coverage
- Extend your deployment with additional PoE ports, GPIOs, NetCloud SDK and API, Bluetooth, and container support for customizable solutions

Ideal for High-Performance Mobile Connectivity

For organizations that depend on field forces and mobile networks, the Cradlepoint R1900 mobile router with the NetCloud Mobile Performance Service plan provides a ruggedized GNSS/GPS-enabled in-vehicle network solution. When coupled with the Advanced Mobile Performance Service plan, it provides threat management, web filtering, application visibility, analytics, and advanced GNSS/GPS functionality including location tracking and cellular coverage maps. The R1900 accommodates environmentally harsh environments while delivering enterprise-class standards of reliability, scalability, comprehensive management, and security.

5G Embedded High-Performance Solution

The R1900 mobile router includes an embedded 5G modem that can automatically connect to Cat 20 LTE if the vehicle moves outside of 5G coverage. In addition, the R1900 is designed to accept the RX30 managed accessories which provide either four additional GbE PoE ports or four additional GbE ports and a second modular modem. It also has the ability to act as a controller for a separate Cradlepoint 5G Wideband Adapter. These two capabilities, along with the continually improved NetCloud platform, ensure the ability for future expansion and the best investment protection available.

Performance •

Stateful Firewall Throughput:	IPS Throughput:	Application Aware Services & Analytics:	IPSec VPN Throughput:	Concurrent VPN Tunnels:	Concurrent Sessions (TCP):	Typical Client Count:
940 Mbps	940 Mbps	940 Mbps	400 Mbps	20	32,000	100

Performance testing was conducted based on requirements as defined in RFC2544 using fixed-frame 1518 byte packets. Throughput results reflect unidirectional UDP traffic with less than 1% packet loss as tested with wired connections.

Results do not reflect performance of the cellular wireless operator networks.

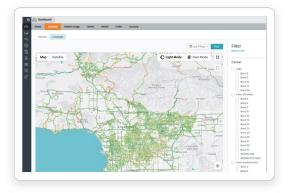


Key Software Capabilities

Cradlepoint NetCloud Mobile Performance Service with the R1900 provides everything needed to unlock the power of 5G and connect vehicles, users, and IoT to critical applications and services. NetCloud includes router software for optimizing routing, VPN, SD-WAN, and security capabilities along with capabilities centralized in the cloud such as group policy definition, reports, troubleshooting, and analytics dashboards as well as cellular coverage maps. The service comes with a warranty for as long as there is an active subscription on the router, online training, live and online support, and continuous software updates for both the router and the modem.

Coverage Map

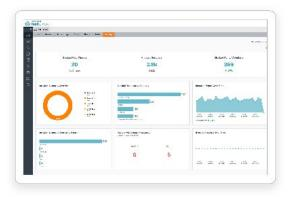
NetCloud uses GNSS/GPS and 5G/4G cellular health to provide precise analytics about location and signal strength. Data can be mapped to display both the current and historical locations of a vehicle, as well as generate detailed coverage maps that display cellular health, allowing users to gain operational insights and solve problems.



NetCourt							
0 (1 P - 1 m)							
For the	e Sumbrie L.	14 Beck 1	13 34.0				
First Press	. we de						
Devices	Liferycle						
				_			
				_		10.25	
							_
1000							
		6 fac100	Day 1000-	FARE DAINS	# 20 % 00	4w207 A	101 Me 101
Suba 2	Doom.	lower	Provid	EXI Ve	Arts Installe	Administration 1	No Tribuly
_		~**				ar ar	
		5 (P1.00)	4674	4.5	147.81	real.	0.509045
			-	454	1.11.1	teoret.	1.0.0000000
10.00	110,0000104			221			
	-	Loka lare to	acres	220	6.969.9	28.04	La-1920.00
		Nillen	1800	3.0	CURLIC:	No	Co

Advanced Software Lifecycle Management

NetCloud improves the typical software lifecycle management process. New features are continuously delivered to NetCloud and become available for the router without interrupting network performance. Software versions are tracked for every endpoint, with the latest update just a click away. Straightforward subscription and license management is easily accessible and provided to keep the network running without interruption.



Security Services

NetCloud Advanced Service includes security features that include application aware zone-based firewall, CP Secure Threat Management (IPS/IDS), and CP Secure Web Filter for protecting your network and meeting the evolving security needs of in-vehicle environments.

•	Sources Connection Manager > Devices	
QUICK LINKS	WAN Device Interface Profiles &	Priority
🔉 DASHBOARD	😌 Add 🛛 🥖 Edit 🛛 🙁 Delete	Control
CONNECTION MANAGER	Profile Name	Conditions
Devices Auto VPN Networks	GenturyLink-WAN	type is Ethernet + uid
A status	Ethernet WAN (VID: 1)	(Unplugged)
		type is Ethernet + uid
BIDENTITIES	E SFP0 WAN (VID: unset)	(Unplugged)
	E: dl LTE/3G Multi-mode Modems	type is Modem + tech
	Internal C18B (SIM1 - Verizon) (Connected)
SECURITY	■ all. 4 Internal C18B (SIM2 - T-Mobil	e) (Available)

Connection Manager

Connection Manager provides the ability to manage all WAN connection types, including wireless, Wi-Fi-as-WAN, and wired, from a single software-defined policy. Our proprietary modem software enables users to quickly establish robust Wireless WAN connectivity while maintaining the highest level of resiliency.



Hardware Specifications

The following features are delivered through the hardware.

INTERFACES			
Modem:	Embedded 5GB NR FR1 low-band, mid-band, and 4G LTE Category 20 modem		
	 4 x SMA cellular antenna connectors 		
Ethernet:	4 x GbE RJ45 (LAN/WAN switchable)		
PoE:	Optional RX30-PoE Managed Accessory PoE Switch		
	— 4 x GbE RJ45 Ports with 60W PoE Budget		
Wi-Fi:	Dual-radio, dual-band, concurrent operation (2.4 GHz & 5 GHz)		
	 2x2 MU-MIMO 802.11ax Wi-Fi 6 with DFS (U.S. & Canada only, global pending) 		
	— 574 Mbps (2.4 GHz) & 1,200 Mbps (5 GHz)		
	 2 x RP-SMA Wi-Fi antenna connectors 		
	— Global Optimized Wi-Fi & International SDR		
	 WPA2/WPA3 Personal, WPA2/WPA3 Enterprise, Open 		
	— 802.11k, 802.11v		
Bluetooth:	Embedded Bluetooth 5.1 (10 dBm max)		
	- 1 x RP-SMA connector		
Expansion / Console:	 — 1 x USB 2.0 Type A (Output: 5V, 500mA, 2.5W) 		
	— 1 x DB9 RS-232		
	 8-pin (2x4) Molex micro-fit GPIO connector (3 mm locking type) 		
	 RX30 Series Managed Accessories 		
	 RX30-PoE Switch (optional) 		
	 RX30-MC Modem & Switch (optional) 		
GNSS / GPS:	1 x SMA GNSS antenna connector		

Note: All antenna interfaces require cabled out external antennas and not are compatible with direct-attached antennas.

ENVIRONMENTAL			
Temperature:	Operating: -22 °F to 158 °F (-30 °C to 70 °C) Storage: -40 °F to 185 °F (-40 °C to 85 °C)		
Humidity:	Operating: 10% to 90% Storage: 5% to 95%		
Ingress Protection:	IP64 Rated		

POWER					
Power Required:	DC input steady state voltage range: 9–36 VDC (requires in-line fuse for vehicle installations)				
	 For 9–24 VDC installations, use a 3 A fuse 				
	 For > 24 VDC installations, use a 2.5 A fuse 				
	 Connector type: 4-pin 2x2 Molex micro-fit 				
	Reverse polarity & transient voltage protection per ISO 7637-2				
	Ignition sensing (auto ON & time-delay OFF)				
	R1900-5GB power consumption (12V input, 25C ambient):				
	— Idle: 11 W				
	— Typical: 19 W				
	— Heavy: 22 W				
PHYSICAL					
Size:	6.77 x 5.82 x 1.61 in (172 x 148 x 41 mm)				
Weight:	2.15 lb (0.98 kg)				
CERTIFICATIONS					
Safety:	UL/CUL, CB Scheme, EN60950-1, EN62368, E-Mark				
Materials:	WEEE, RoHS, REACH, California Prop 65				
Shock/Vibration/ Humidity:	Compliant with MIL STD 810G & SAEJ1455				
WI-FI POWER					
FCC:	 2.4 GHz: 23 dBm Conducted 5260–5825 MHz: 21.90 dBm Conducted 				
EU:	 — 2.4 GHz: 14.00 dBm Conducted — 5500-5700 MHz: 18.00 dBm Conducted 				
Canada:	- 2.4 GHz: 23.00 dBm Conducted				
Callaua.	 – 2.4 GH2, 23.00 dBm Conducted – 5500-5580 MHz; 22.00 dBm Conducted 				
	 — 5660-5825 MHz: 21.89 dBm Conducted 				
Japan:	 2.4 GHz: 16.92 dBm Conducted 				
L	- 5500-5720 MHz: 21.00 dBm Conducted				
Global Safe Mode:	– 2.4 GHz: 14 dBm Conducted				
LEDs					
Pofor to the P1000 (Quick Start Quide				

Refer to the R1900 Quick Start Guide

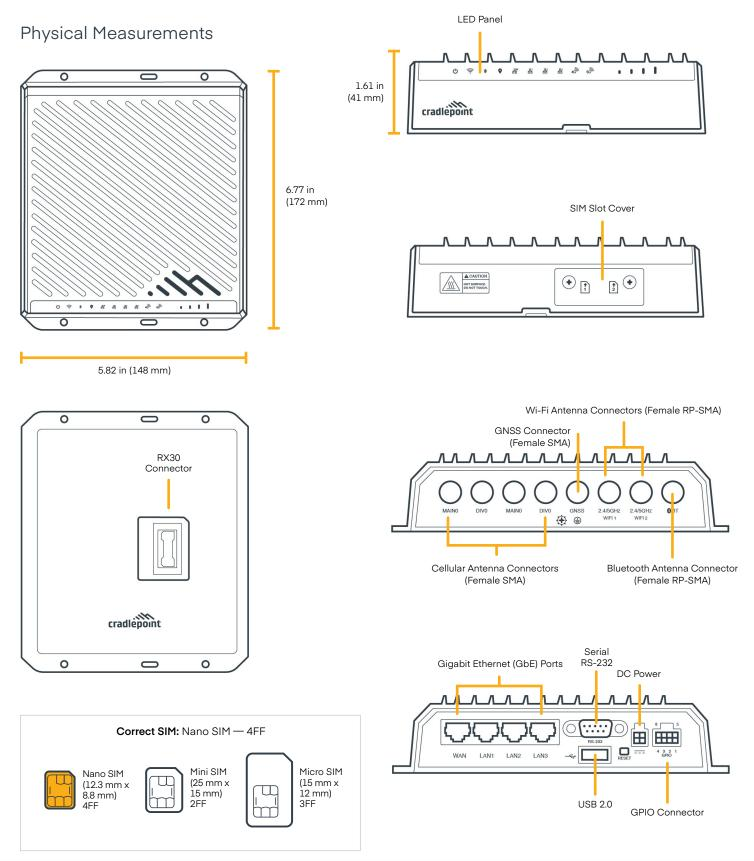


Enterprise-Class Modem Specifications

SPECIFICATION	R1900-5GB
Technology:	5G NR (low-band, mid-band FR1) and 4G LTE Category 20 LTE-Advanced Pro with Dual Connectivity — Dual SIM slots, 4FF form factor
Fallback:	WCDMA/UMTS/HSPA+
Carrier Aggregation:	LTE only; up to 7CA downlink, 2CA uplink ENDC 5G + LTE; downlink and uplink supported Refer to modem carrier aggregations article
Peak Downlink Rates:	Up to 4.14 Gbps — based on 20 Layers LTE + TDD (100 MHz BW, 256 QAM, 4 x 4)
Peak Uplink Rates:	Up to 660 Mbps — based on 2 Layers LTE + TDD (100 MHz BW, 256 QAM, SISO)
MIMO:	4x4 MIMO
QAM:	Up to 256 — FR1
LTE Bands:	B1, B2, B3, B4, B5, B7, B8, B12, B13, B14, B17, B18, B19, B20, B25, B26, B28, B29, B30, B32, B34, B38, B39, B40, B41, B42, B43, B46, B48, B66, B71
5G NR Bands:	n1, n2, n3, n5, n7, n8, n12, n20, n25, n38, n40, n41, n48, n66, n71, n77, n78, n79
WCDMA Bands:	B1, B2, B3, B4, B5, B6, B8, B9, B19
Power:	LTE only; 23 dBm \pm 1 (typical conducted) ENDC 5G + LTE; 20 dBm \pm 1 (typical conducted)
Antennas:	4 x SMA female connectors — External 600 MHz - 6 GHz cellular antennas (not included)
GNSS/GPS:	Discrete active GPS with dead reckoning
SMS:	Yes
Regulatory:	FCC, IC, CE, RCM (pending)
Network Operator Standards:	PTCRB, GCF
Network Operator Certifications:	AT&T, Verizon
Public Safety Network Certifications:	Pending: FirstNet Ready™ and Verizon Response Verified
Private LTE:	Yes, includes FCC Part 96 (CBRS Band 48)



Hardware





Ordering Guide

NetCloud Mobile Essentials packages and plans contain all the features and capabilities required for a broad range of mobile or in-vehicle applications. Essentials packages include 24x7 support (phone support: 24 hour weekdays with emergency response on weekends, web: 24x7, chat: 24x5) and a limited lifetime warranty.

For additional capabilities, a NetCloud Mobile Advanced Plan can be added to the NetCloud Mobile Essentials Package at any time.

See additional details of what is included in the Essential and Advanced NetCloud software: cradlepoint.com/netcloud-service

For more details on the R1900 Series router, included with the NetCloud Mobile Packages, see below.

NetCloud Package and Plans

REGION	DESCRIPTION	PART NUMBER
All Regions:	 NetCloud Mobile Performance Essentials Plan and R1900 Series router with Wi-Fi (5G modem), no AC power supply or antennas 	MB0 x -19005GB-GA
	 NetCloud Mobile Performance Essentials + Advanced Plan, and R1900 Series router with Wi-Fi (5G modem), no AC power supply or antennas 	MBA x -19005GB-GA
	 NetCloud Mobile Performance Advanced Plan (requires Essentials Plan) 	MB0 x -NCESS-R
Renewals:	 NetCloud Mobile Performance Networking — Essentials Packages Renewal 	MB0x-NCESS-R
	 NetCloud Mobile Performance Networking — Advanced Packages Renewal 	MB0x-NCADV-R
	 NetCloud Mobile Performance Networking — Essentials + Advanced Packages Renewal 	MBA x -NCEA-R

x = 1, 3, or 5 (years)



Accessories

INCLUDED	PART NUMBER
R1900-5GB Router	
 GPIO & Power Cable, 2x2, 3 meters, 20AWG 	170864-000
- Mounting Screw Pack	N/A
- Mounting Template	N/A
OPTIONAL	
RX30-PoE Managed Accessory — PoE Switch	MB-RX30-POE
RX30-MC Managed Accessory — Modem & Switch	MB-RX30-MC
OBD-II Adapter Kit	170758-000

Support & Warranty

The R1900-5GB is only sold as a component of NetCloud Mobile Performance Essentials or Essentials + Advanced Packages.

- NetCloud Packages include support for the full subscription term.
- All Cradlepoint hardware products are covered by a limited lifetime warranty for as long as they have a subscription license to an active NetCloud Service Plan.