

# EWS330AP

# Dual Band AC1300

# **Indoor Access Point**

# The edge 802.11ac built-in high performance Access Point with MU-MIMO technology for high-density use on multiple applications.

EnGenius Wireless Management Access Point solution is designed for deploying on the versatile indoor application. To meet today's requirement on varied net-working environment, EnGenius would like to provide the solution as flexible, robust and effective as the organization they desire.

The state-of-the-art 802.11ac and MU-MIMO technology brings revolutionary connecting speed and bandwidth for diversity of multimedia applications. EWS330AP equips with two powerful RF interfaces that support up to 867 Mbps in 5GHz frequency band and 400 Mbps in 2.4GHz frequency band (with 4ss/VHT40 clients).



# **Features**

- > Built-in Turbo Engine solution with a Quadcore powerful chipset solution to process multiple tasks for driving and enhancing performance effectively.
- Dual radio 2x2 802.11 ac wave2/ac/a/b/g/n Access Point with multi-user MIMO (MU-MIMO)
- Support up to 867 Mbps in 5GHz frequency band and 400 Mbps in 2.4GHz frequency band (with 2ss/VHT40 clients).
- > High powered amplifiers to improve the wireless coverage and uses a special radio frequency pattern to increase its receiver sensitivity for improved performance.
- Support 802.11ac Wave 2.0 technology to enhance overall bandwidth and speed to wireless client devices.
- > 360° omni-directional antennas to achieve comprehensive coverage for networking client devices under a pervasive environment.
- Compliance with 802.3af or 48V PoE Input for flexible installation over 100 meters (328 feet)
- > Choose an operating mode to meet your management and deployment requirement.

# Wireless Management solution is ideal for deployment in these venues:

- > Airport Terminals
- > Warehouse Operations
- > College classrooms
- > Corporate workspace
- > Rail Station
- > Shopping Malls
- > Resort Properties
- > Stadiums & Arena
- > Medical Centers
- > Luxury Homes & Estates

# **Provide Consistent Performance**

Designed by EnGenius could provide the powerful RF interfaces to assure the reliability of signal strength and sensitivity in a pervasive environment. The optimist interfaces will provide the evenly coverage to assist users to reduce dead spots in their WLAN and boost received signal quality to deliver the best 1.26Gbps air performance to wireless client devices.

# Carry multimedia content over MU-MIMO Transmit Beam-forming technology

Be a prior AC1300 solution, EWS330AP is not only built in powerful RF interfaces, but it also features advanced Multi-Users Multiple input Multiple output (MU-MIMO) and Transmit beamforming (TxBF) technologies.

The significant improvement on 802.11ac wave 2.0 is MU-MIMO technology, which enhances a dramatic break-through in the performance and flexible transmission to wireless client devices. MU-MIMO allows multiple spatial streams to be allocated to different clients simultaneously, increasing totally throughput, reduce latency, capacity of the WLAN system and increase spectral efficiency.

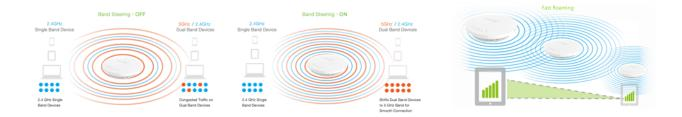
Beamforming is a standard in 802.11ac wave 2.0 which allows Access Points to focus energy of multiple antennas to transmit to a particular client device in that direction of that client. The innovative technology significantly enhances the higher signal-to-noise ratio and greater throughput of that client.

With MU-MIMO and Beamforming technology, EWS330AP advanced Indoor Access Points could bring more traffic to wireless client devices simultaneous over the longer distance and save time for serving other wireless client devices.



# **Exquisite RF Management to Achieve Optimal Wireless Performance**

To assist client devices to get the optimal performance under a pervasive environment, **Band Steering** automatically steers dual-band capable client devices to the appropriate channel, while prefer 5GHz or band balancing works to maintain a balanced number of clients per Access Point. Configuring multiple Access Points to serve your own devices (BYOD) in enterprise class wireless LAN environment can enable **Fast Roaming** to reduce roaming delay time and to secure seamless connection on VOIP service when mobile devices move between Access Points.



# Securable Portals for different purpose

EnGenius provides **Captive Portal** to differentiate the authority of users on using Internet access. Considering the value added function, administrators offer a securable service to serve client devices including to encrypt over database of an authentication server, customized-branded splash of webpage, simplified logon service, and promoting content and using polices. Administrators can also use **Virtual LAN (VLAN)** with **Guest Network** to isolate each client for avoiding an unnecessary touch, leaking sensitive data, and enhancing Internet security and reliability.

# **Restrain Wireless Traffic under a Pervasive Environment**

To effective manage the usage of each client devices at a LAN topology, **Traffic Shaping** controls the bottle of bandwidth to offer the limited bandwidth for an individual **SSID** or **each client** per Access Point. This constraint offers the constant bandwidth to perform specific applications like VOIP and video streaming fluently and smoothly without air congestion on each client devices.

# **Comprehensive Network Protection**

With EWS Access Points, your network is protected from attacks at multiple level through advanced wireless encryption standards such as Wi-Fi Protected Access (WPA and WPA2) which uses a temporal key integrity protocol (TKIP) and authentication database, IEEE 802.1X with Radius server. EnGenius also offers the advanced encryption standard (AES) to encrypt traffic between Access Points and client devices. EnGenius wireless management system offers advanced mechanism to detect and to prohibit threats over **Rogue AP detection**. Once threats or event are detected, built-in **E-mail Alerts** systems will automatically deliver an e-mail notification for administrators to trigger immediate actions on these networks threats.

# Simplified Management and Configuration over ezMaster or EWS Management Switch

EWS-series managed Access Point is designed to work with EWS-series Wireless Management Switch and ezMaster management platform for scalable and flexible wireless management application.

Whether you want to manage a few or 1000+ Access Points and switches on network in different locations with different segment —or 10 to 10,000 concurrent users, the **EnGenius ezMaster platform** makes these management and configuration simplified and intuitively over centralizing bulk configuration, provision and monitoring which is the lower operating and maintenance cost from a local or remote server—or in the cloud.

With the small scope or maximum 50pcs managed requirement, **EWS management switch** can perform auto discovery to search EWS managed Access Points. WLAN administrator can easily use individual or cluster settings to fast deploy numbers of AP with desired settings, saving repetitive configuration tasks.

Via SmartSync Redundancy, if the connection to your ezMaster platform is lost, EWS management switch will automatically store syslog and statistics from the APs. Then, when the connection is re-established, all information will be re-synchronized and sent to ezMaster Management platform. Administrators will not miss any statistics and reports.



# **Technical Specifications**

# Wireless Radio Specification

Access Point Type: Indoor, dual radios concurrent, 5GHz 802.11 ac 2x2 MIMO is back-wards compatible with 802.11 a/n mode, 2.4GHz 802.11 n 2x2 MIMO is backwards compatible with 802.11 b/g.

#### SU-MIMO:

Two(1) spatial stream SU-MIMO for up to 1,267 Mbps wireless data rate to a single wireless client device under the both 2.4gHz and 5GHz radio.

# **MU-MIMO**

Two(2) spatial stream Multiple (MU)-MIMO for up to 867 Mbps wireless data rate to transmit to one(1) two streams MU-MIMO capable wireless client devices simultaneously.

### **Frequency Radio**

2.4GHz: 2400MHz ~ 2835MHz, 5GHz: 5150MHz~5250MHz, 5250MHz~5350MHz, 5470~5725MHz, 5725MHz~5850MHz

Support radios and channels will be varied on the configured regulatory domain.

# Supported Radio Technology

802.11b: Direct-sequence spread-spectrum (DSSS) 802.11ac/a/g/n: Orthogonal frequency-division multiplexing (OFDM) 802.11n/ac: 2x2 MIMO with 2 streams 802.11a supports very high throughput (VHT) — VHT 20/40/80 MHz 802.11a supports high throughput (HT) — HT 20/40 MHz 802.11n supports high throughput (HT) — HT 20/40 MHz 802.11n supports very high throughput under the 2.4GHz radio –VHT40 MHz (256-QAM) 802.11n/ac packet aggregation: A-MPDU, A-SPDU

Supported Modulation Type 802.11b: BPSK, QPSK, CCK 802.11a/g/n: BPSK, QPSK, 16-QAM, 64-QAM 802.11ac: BPSK, QPSK, 16-QAM, 64-QAM, 256-QAM

Transmit Power (Maximum Value) 2.4GHz: 15dBm 5GHz: 15dBm

# Maximum power is limited by regulatory domain

Tx Beamforming (TxBF) Increasing signal reliability and transmitting distance.

# Supported data rates (Mbps)

802.11b: 1, 2, 5.5, 11 802.11a/g: 6, 9, 12, 18, 36, 48, 54 802.11n: 6.5 to 300 (MCS0 to MCS15) 802.11ac: 6.5 to 867 (MCS0 to MCS9, NSS=1 to 2)

### Power

Maximum Power Consumption 11.9W

Power Source Direct DC Input: 12V/1A Power Over Ethernet: 802.3af Input

# Antenna

Integrated Antenna) 2.4GHz: 5 .0 dBi 5GHz: 5.0 dBi

# Interfaces

Networking Interface One (1) 10/100/1000 BASE-T RJ-45 Ethernet Ports

**DC Powering Interface** One (1) DC Jack interface

# **LED Indicators**

Display system and wireless transmission status

#### Reset Button

Convert Access Point to the Factory default or the Users Default

# Mounting

**Ceiling Mounting** 

Assemble a mounting bracket for drop ceiling

Wall Mounting Mount Access Point on a flat wall

#### **Mechanical & Environment**

Dimensions ( $\Phi$  x H) 132.4 mmx 37.4mm

#### Weight (Without accessories) 179g

**Operating**:

Temperature: 0°C~40°C (32°F~104°F) Humidity: 0% ~ 90% typical

 Storage:

 Temperature: -40°C~80°C (-40°F~176°F)

 Humidity: 0% ~ 90% typical

# **Compliance Regulatory**

FCC Subpart15 B Subpart C 15.247 Subpart E 15.407

CE EN 300 328 EN 301 893 EN 50385 EN 55032 EN 55024 EN 60601

# RED 2014/53/EU

Low Voltage Directive 2014/30/EU

CB IEC 60950-1

# **Technical Specifications**

# **Operating Mode**

# Managed Mode

Cluster setting and centralized management over ezMaster or EWS management switch

# Stand Alone Mode

Independent services wireless client devices.

# **Exquisite RF Management**

### Background Scanning

Regular scanning signal level of an environment to provide parameters for performing Auto Transmit power and auto channel.

### Auto Transmit Power

Automatically adjust power level when EWS access points work at an environment.

## **Auto Channel**

Automatically assign a clearly channel to perform RF transmission under a pervasive environment.

# Fast Roaming (802.11k)

Collect the parameters of neighborhood Access Points to find the optimal AP.

# **Band Steering**

Steer client devices to a proper frequency band for getting more band-width and speed under an Access Point.

#### RSSI Threshold

Kick the client which the signal (RSSI) is above the set value from the AP for reducing the interference and optimize the connecting quality.

### **Optimize Performance**

## **Quality of Service**

Compliance with IEEE 802.11e standard Prioritizes voice over data for both tagged and untagged traffic Transmit video, voice and data at the same SSID

# Power Save Mode

Support U-APSD

#### **Pre-Authentication** Compliance with 802.11i & 11x

# **PIMK Caching**

# Compliance with 802.11i

If wireless client devices has authenticated to an access point, it does not perform a full authentication exchange when client devices roaming between access points.

## Fast Roaming (802.11r)

Use a Fast Transition key to handover between Access Points

# Multicast to Unicast Conversion

Using the IGMP protocol, an access Point delivers high definition content to a large number of clients simultaneously

### Easy to Management

# Multiple SSIDs

BSSID support Support 8 SSIDs on both 2.4GHz and 5GHz bands

# **Captive Portal**

Differentiate the authority of users on using Internet access

#### Guest Network

Isolate each client for avoiding an unnecessary touch, leaking sensitive data, and enhancing Internet security and reliability.

# VLAN Tag

Independent VLAN setting can be enable or disable. Any packet that enters the Device without a VLAN tag will have a VLAN tag inserted with a PVID (Ethernet Port VID)

VLAN Per SSID Integrate VLAN ID with a SSID interface to forward packets over the defined path.

# Management VLAN

Feature is enabled with specified VLAN ID, the device will only allow man-agement access with the same specified VLAN ID from remotely location by using protocols such as telnet, SSH, snmp, syslog etc.

# **Traffic Shaping**

Controls the bottle of bandwidth to offer the limited bandwidth for an individual SSID or each client per Access Point.

MAC Address Filtering Filter up to 64 sets MAC addresses per SSID

E-Mail Alert Provides a network monitoring tool for administrators to stay informed the configuration change.

# **Finger Printing**

The value added solution collect information of client devices including name of devices, IP address, MAC address, Operating system version, transmitting and receiving data, and signal level.

# Save Configuration as Users Default

Save the customized configuration as default value for different customer demands.

# Wi-Fi Scheduler

Perform a regular reboot on access point at assigned schedule Perform it to enable or disable 2.4GHz or 5GHz interface from a period time.

# **SNMP & MIB**

v1/v2c/v3 support MIB I/II, Private MIB CLI supported

RADIUS Accounting Help operators to offload 3G to Wi-Fi seamlessly

#### Wireless Clients list

Provide the list to display real status of wireless client devices on this Access Point.

### **Comprehensive Protection**

Wireless Encryption Standard WEP Encryption—64/128/152 bit WPA/WPA2 Enterprise (WPA-EAP using TKIP or AES)

### **Hide SSID in beacons**

# **Rogue AP Detection**

Enable the function to detect the fake access points in the environment. L2 Isolation

Block the communication between the associated clients to communicate with other clients from all hosts on the same subnet.

# **Client Isolation**

Block/Isolate the communication between the associated clients under the same WLAN.

# **HTTPS**

A secure communication protocol can be enabled to allow secure management web access over a computer network.

#### SSH Tunne

A secure communication protocol can be enabled to allow secure remote shell access or command execution.

# **RF Performance Specification**

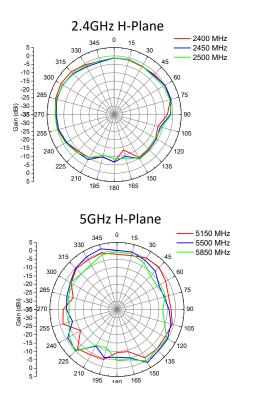
Channel	Data Rate	Transmit Power	Receive Sensitivity
		(Aggregated, dBm)	(Aggregated, dBm)
802.11b 2.4 GHz	1 Mbps	15	-95
	11 Mbps	14	-87
802.11g 2.4 GHz	6 Mbps	15	-88
	54 Mbps	13	-73
802.11a 5 GHz	6 Mbps	14	-88
	54 Mbps	11	-73
802.11n HT20 2.4 GHz	MCS 0 / 8	15	-88
	MCS 9 / 15	11	-68
802.11n HT40 2.4 GHz	MCS 0 / 8	15	-85
	MCS 9 / 15	12	-68
802.11n HT20 5GHz	MCS 0 / 8	13	-88
	MCS 9 / 15	14	-69
802.11n HT40 5GHz	MCS 0 / 8	12	-84
	MCS 9 / 15	11	-67
802.11ac VHT20 5GHz	MCS0	12	-87
	MCS8	11	-64
802.11ac VHT40 5GHz	MCS0	13	-84
	MCS9	11	-61
802.11ac VHT80 5GHz	MCS0	12	-81
	MCS9	11	-57

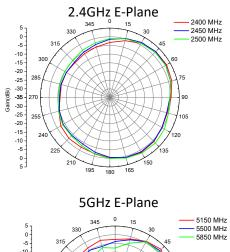
\*Maximum RF performance of the hardware provided. Maximum transmit power is limited by local regulatory.

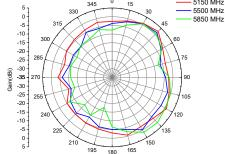
\*The supported frequency bands are restricted by local regulatory requirements.

\*Transmit power is configured in 1.0dBm increments.

# **Antennas Patterns**







# **Physical Interfaces**

	EnGenius	EnGenius	
Standards	802.11ac wave2/a/b/g/n	LED INDICATORS	
Frequency	2.4GHz+5GHz		
Data Rates	400Mbps + 867 Mbps		
Antennas	2.4GHz: 5.0dBi; 5GHz: 5.0dBi		
Physical Interface	1 x Gigabit LAN; 1x DC Jack		
Radio Chains/ Streams	2x2: 2		

Reset Button LAN DC-Jack



Features and specifications subject to change without notice. Trademarks and registered trademarks are the property of their respective owners. These limits are designed to provide reasonable protection against harmful interference in a residential installation. This equipment generates, uses, and can radiate radio frequency energy and, if not installed and used in accordance with the instructions, may cause harmful interference to radio communications. Operation of this equipment in a residential area is likely to cause harmful interference in which case the user will be required to correct the interference at his/her own expense. Prior to installing any surveillance equipment, it is your responsibility to ensure the installation is in compliance with local, state and federal video and audio surveillance and privacy laws.