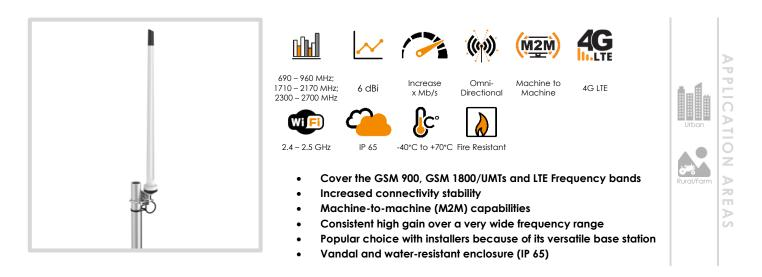
# OMNI-121

## Poynting Making wireless happen

## ANTENNAS | OMNI-121 SERIES OMNI-DIRECTIONAL, WIDEBAND LTE ANTENNA 690 - 960 MHz, 1.8 dBi; 1710 - 2700 MHz, 6 dBi



#### **Product Overview**

This medium gain omni-directional antenna covers the GSM 900, GSM1800 / UMTS and LTE frequency bands. It is a light-weight antenna that is easy to install. This is a cost- effective omni-directional solution as it comes with a 5m cable. The antenna is a popular choice with installers because of its versatile base station capabilities. It is also ideal for machine to machine (M2M) applications that are communicating through GSM network (GPRS/ EDGE/ 3G/ HSPA/ LTE).

#### Features

- Medium gain omni-directional antenna
- Wall and pole mountable
- Base station agile
- Lightweight
- Covers most international GSM and LTE bands

#### **Application Areas**

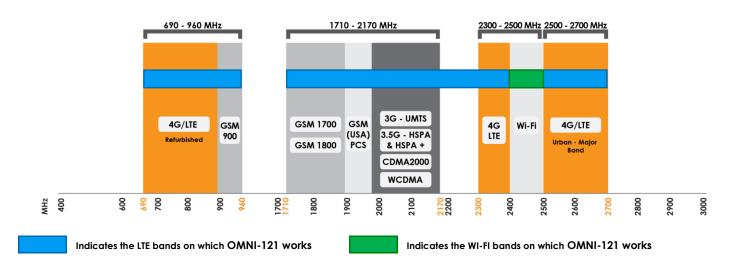
- Enables rural and remote wireless service provision.
- M2M communications (ATMs, financial data processing, telemetry, etc.).
- Extending wireless data to weak signal areas (can extend connectivity range by factor of 3 or more).
- Poor data signal reception (indoor or outdoor).
- Slow data transmission connection.
- Unstable connection.
- Increase system transmission reliability.





#### **Frequency Bands**

The OMNI-121 is an omni-directional antenna that works from 690 – 960 MHz | 1710 – 2170 MHz | 2300 – 2700 MHz



#### **Antenna Derivatives**

Product Order Code (SKU)	A-OMNI-0121-V3	A-OMNI-0121-01-V3	A-OMNI-0121-02-V3	A-OMNI-0121-03-V3
Ports	1	1	1	1
SISO / MIMO	SISO	SISO	SISO	SISO
Coax Cable Type	HDF 195	HDF 195	HDF 195	HDF 195
Coax Cable Length	8m	5m	4m	5m
Connector Type	SMA (M)	SMA (M)	TNC (M)	FME (F)
Weight	0.57 kg	0.43 kg	0.41 kg	0.375 kg
Packaged Weight	0.72 kg	0.60 kg	0.58 kg	0.63 kg
EAN	6009693810709	0707273469977	0707273470355	6009710922507

\*The coax cable & connector are factory mounted to the antenna



Electrical Specifications	
Frequency bands:	690 – 960 MHz
	1710 – 2170 MHz
Gain (max):	2300 – 2700 MHz 1.8 dBi @ 690-960 MHz 6 dBi @ 1710-2170 MHz 5 dBi @ 2300-2700 MHz
VSWR:	<2:1 across 90% of the bands
Feed power handling:	10 W
Input impedance:	50 Ohm (nominal)
Polarisation:	Linear Vertical
Coax cable loss:	0.385 dB/m @ 900 MHz 0.565 dB/m @ 1800 MHz 0.666 dB/m @ 2400 MHz
DC short:	Yes
Product Box Contents	
Antenna:	A-OMNI-0121-V3
Mounting bracket:	Pole up to 50mm diameter
	Wall and pole mount stainless steel bracket

## **Mechanical Specifications**

Product dimensions	553 mm x Ø50 mm
Packaged dimensions:	595 mm x 130 mm x 65 mm
Radome material:	ABS (Halogen Free)
Radome colour:	Pantone – Cool Gray (1C) RAL - 7047
End cap colour:	Pantone - Black RAL - Black
Mounting Type:	Pole and wall mount

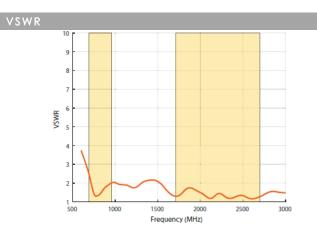
#### **Environmental Specifications, Certification & Approvals**

Wind Survival:	≤160 km/h
Temperature Range (Operating):	-40°C to +70°C
Environmental Conditions:	Outdoor/Indoor
Water ingress protection ratio/stand	ard: IP 65
Salt Spray:	MIL-STD 810F/ASTM B117
Operating Relative Humidity:	Up to 98%
Storage Humidity:	5% to 95% - non-condensing
Storage Temperature:	-40°C to +70°C
Enclosure Flammability Rating:	UL 94-HB
Impact resistance:	IK 08
Product Safety & Comp Environmental:	plies with CE and RoHS standards





#### Antenna Performance Plots

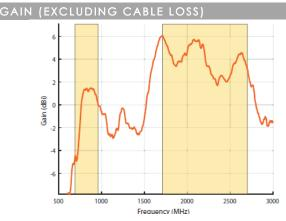


#### Voltage Standing Wave Ratio (VSWR)\*

VSWR is a measure of how efficiently radio-frequency power is transmitted from a power source, through a transmission line, into a load. In an ideal system, 100% of the energy is transmitted which corresponds to a VSWR of 1:1.

The OMNI-121 delivers superior performance across all bands with a VSWR of <2:1 or better across 90% of the bands.

+VSWR measured with 8m low loss cable

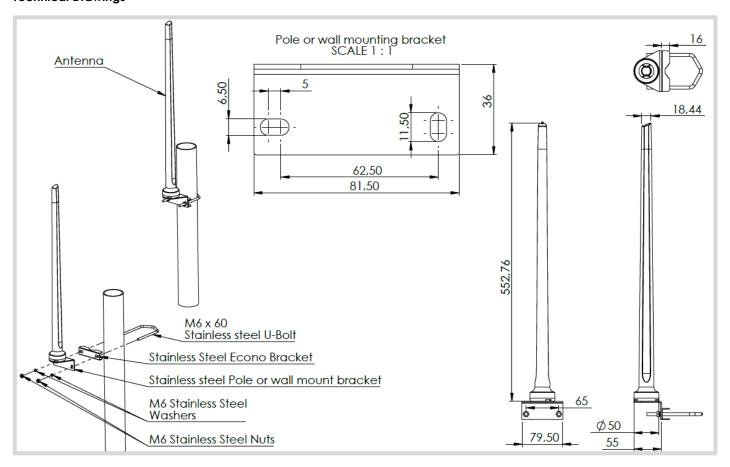


#### Gain\* in dBi

6 dBi is the peak gain across all bands from 690 – 2700 MHz

Gain @ 690 – 960 MHz:	1.8 dBi
Gain @ 1710 – 2170 MHz:	6 dBi
Gain @ 2300 – 2700 MHz:	5 dBi

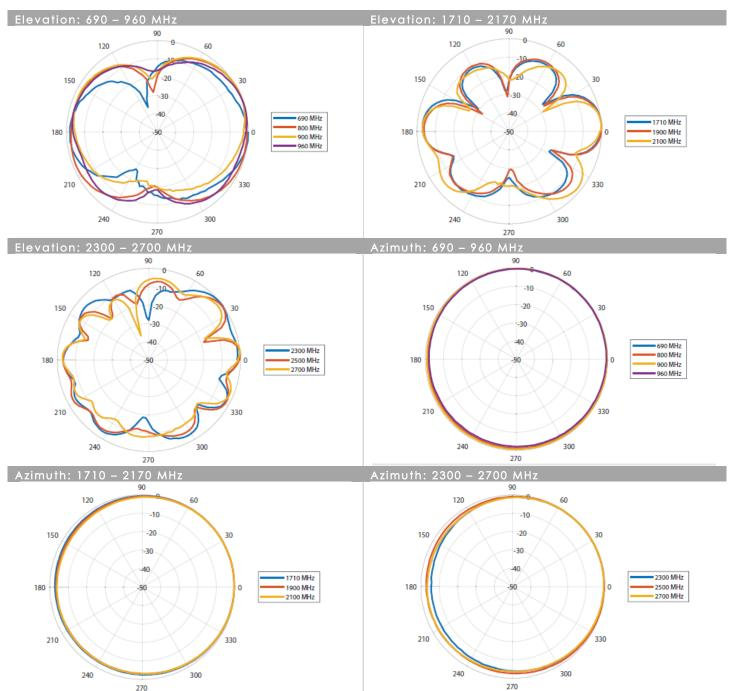
\*Antenna gain measured with polarisation aligned standard antenna



## Technical Drawings

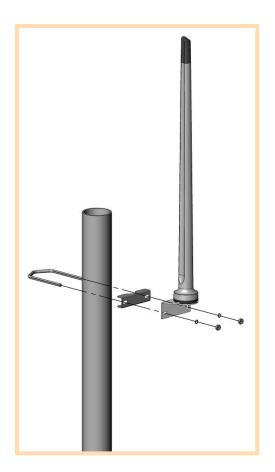


### **Radiation Patterns**





## **Mounting Options**



#### **Pole Mount**

Wall/pole mounted bracket included



## Wall Mount

Wall/pole mounted bracket included



## Additional Accessories

Extension Cables: Up to 15m HDF 195 Various connectors available Installation poles and brackets available

See accessories technical specifications on <u>www.poynting.tech</u>

## Contact Poynting

#### Poynting Antennas (Pty) Ltd - Head Office Unit 4, N1 Industrial Park

Landmarks Avenue, Samrand, 0157 South Africa Phone: +27 (0) 12 657 0050 E-mail: sales@poynting.co.za

#### **Poynting Europe**

Regus Business Center Neue Messe Riem Kronstadter Straße 4 81677 München Germany Phone: +49 89 208026538 E-mail: sales-europe@poynting.tech