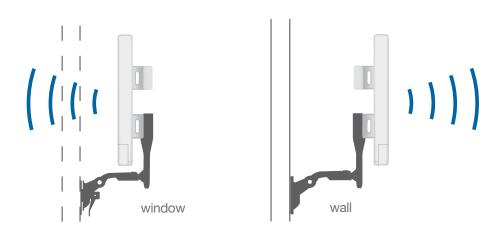
UBIQUITI NETWORKS

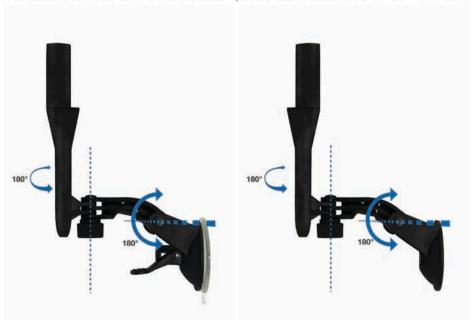


Window/Wall Mounting Kit

Available now, the Ubiquiti Networks Window/Wall Mounting kit for NanoStation. Vertically and horizontally adjustable.



The kit comes with interchanges.ble mounting adapters(suction mount for window, wall screws for wall) so the NanoStation can be easily fitted on a window or wall.



Two adjustable points that makes the mount extremely versatile in adjusting NanoStation to the exact position you want.



Wount with window mount adapter attached to NanoStation.

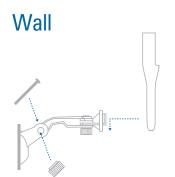
4Gon www.4Gon.co.uk info@4gon.co.uk Tel: +44 (0)1245 808295 Fax: +44 (0)1245 808299

UBIQUITI NETWORKS

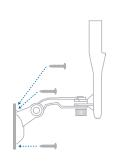


Installation Instructions

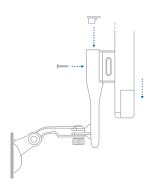
The NanoStation Window/Wall Mounting kit comes with everything necessary for installation (all you need is a screwdriver). The Kit can easily be installed by following just three steps.







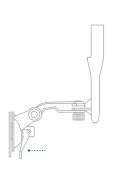
2. Secure on wall



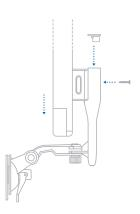
3. Secure Device on Mount

Window

1. Assemble Mount



2. Secure on window



3. Secure Device on Mount





Wall Screws



Holster Screw



Window Adapte



Wall Adante



Arm



Holster

Ubiquiti Networks Datasheet Window/Wall Mounting Kit - Page 2 of 2